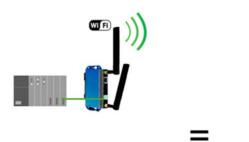
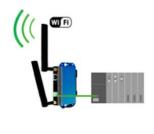

LEVEL 2 WI-FI BRIDGE

LEVEL 2 WI-FI BRIDGE









This plug & play solution is a **ready** to use Ethernet Extender based on Wi-Fi technology. It is an industrial grade device with a metallic enclosure.

CHARACTERISTICS

Pack description	
2 devises	One Wi-Fi client & one Access point.
Wi-Fi description	Radio band : 2.4 GHz
	 Mode 802.11g+n
	 Channel 6
	Unique SSID (hidden)
	 WPA2-PSK
НМІ	Use access for diagnostic
IP configuration	192.168.111.253 (252)/24
Distance - free field	400m in free field
Distance – inside a building	Up to 100m

Mechanical	
Material	Metallic enclosure
Dimension (H/L)	127 x 67 x 23 mm for one device
Connector	SMA
Weight	200g per Wi-Fi-device
Temperature	Operation: -20°C~+60°C
	Storage: -40°C \sim $+$ 85°C



